

General Fund Long Range Financial Model Update

Nicole Gonzales, Director of Finance

February 6, 2024

Jan. 2017 2023 Engaged with Management Update the Model by Partner (now Baker Tilly) to reviewing both revenue and expenditure assumptions to develop a robust General Fund Long Range Financial ensure congruence with Model (Model) and Fiscal current economic trends Sustainability Strategies History and Background City's first ever, fiscal sustainability workshop, offering strategies and options for revenue generation, cost shifting, Today – Sustainability update expenditure controls, and to the Model and Interactive changes to service provisions. Model Exercise 2024 Oct. 2017

General Fund Long Range Financial Model Update

- What is the Model?
 - The Model is a dynamic and interactive tool that provides staff with the ability to forecast both revenue and expenditures based on historical, current, and expected economic trends.
 - The Model also can run hypothetical scenarios in real time to forecast both short-term and long-term fiscal implications.



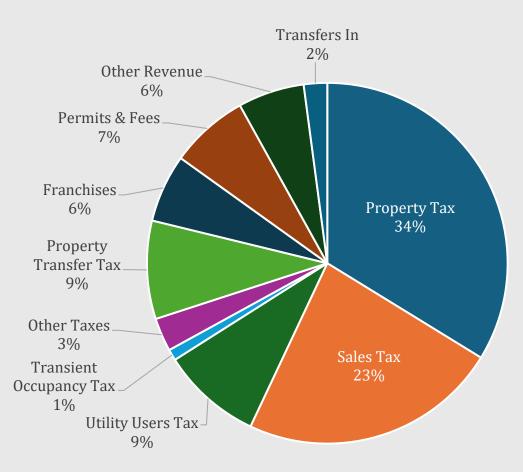
Overview of General Fund Long Range Forecast

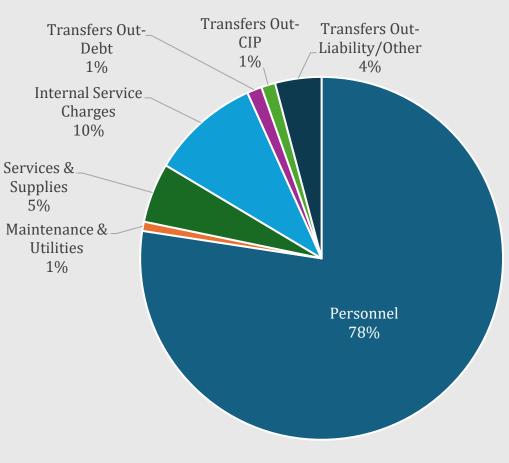
FY 2024 Adopted General Fund Budget Overview



Revenue







General Fund Reserves: Budget vs. Actuals



Actual Reserves - Surplus/(Use)



General Fund 5-Year Forecast

GENERAL FUND FORECAST	Adopted	Forecast	Forecast	Forecast	Forecast	Forecast
in thousands	FY 2024	FY 2025	FY 2026	FY 2027	FY 2028	FY 2029
	Year 1	Year 2	Year 3	Year 4	Year 5	Year 6
Revenues	\$199,883	\$210,508	\$215,772	\$217,540	\$221,096	\$228,187
Expenditures	\$204,978	\$214,216	\$220,363	\$226,720	\$230,939	\$239,093
Net Change in Reserve - Surplus / (Shortfall)	(\$5,095)	(\$3,708)	(\$4,590)	(\$9,180)	(\$9,843)	(\$10,906)
Beginning Balance	\$42,723	\$37,628	\$33,920	\$29,330	\$20,150	\$10,307
Net Change in Reserve - Surplus / (Shortfall)	(\$5,095)	(\$3,708)	(\$4,590)	(\$9,180)	(\$9,843)	(\$10,906)
Ending Balance	\$37,628	\$33,920	\$29,330	\$20,150	\$10,307	(\$599)
Target to maintain 20% GF Reserves of Expenditures	\$40,996	\$42,843	\$44,073	\$45,344	\$46,188	\$47,819
General Fund Reserve Level as % of Total Expenditures	18.4%	15.8%	13.3%	8.9%	4.5%	(0.3%)
Amount Above or (Below) Target 20%	(\$3,367)	(\$8,923)	(\$14,743)	(\$25,194)	(\$35,881)	(\$48,418)
Percentage Above or (Below) Target 20%	(8.2%)	(20.8%)	(33.5%)	(55.6%)	(77.7%)	(101.3%)



General Fund Model Assumptions

Revenue Assumptions





Expenditures Assumptions



Enpendical es rissamptions							
General	Staffing	Salary	Merit/Turnover				
PERS Employee Contribution	PERS Cost Share Contribution From Labor Groups	Medical	Workers Compensation				
Retiree Medical	Maintenance & Utilities	Services & Supplies	Internal Service Fees				

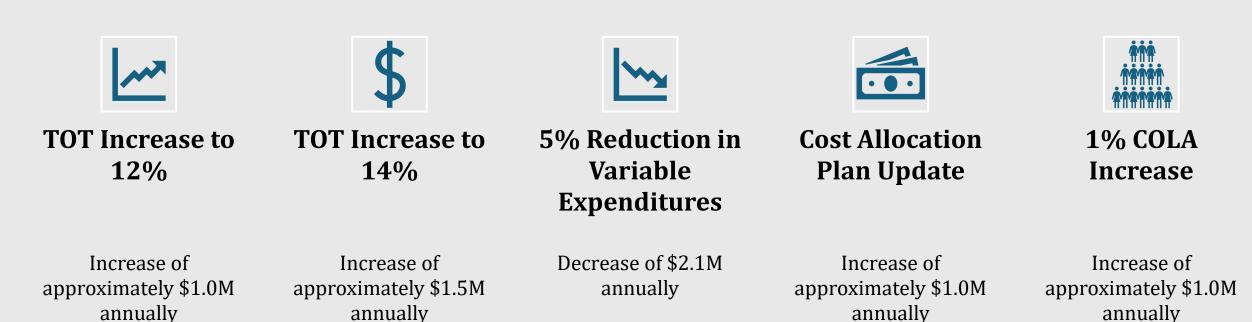


Interactive Budget Model

Run Scenarios: Better Understand Fiscal Impacts



Revenue & Expenditure Scenarios



Questions & Discussion








Next Steps

Next Steps









March 2024 FY 2024 Mid-year Review And General Fund Long Range Financial Model March/April 2024 Presentation By Economist (pending availability) May 2024 FY 2025 Saturday Budget Work Session