

G:11301-010IACADITM/TMB-DV

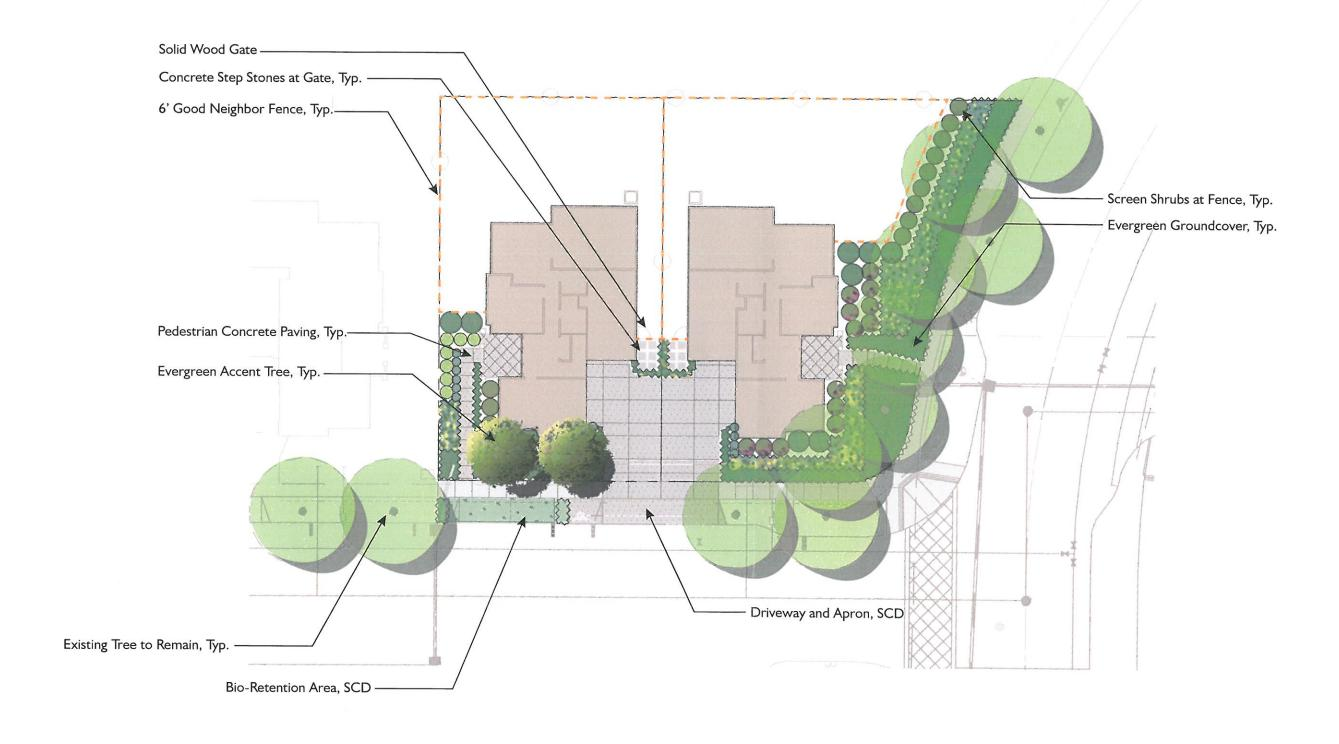
OF - SHEETS

SHEET NO.

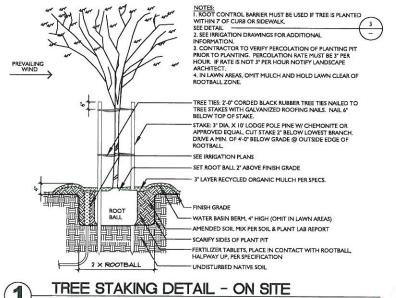
Carlson, Barbee & Gibson, Inc.

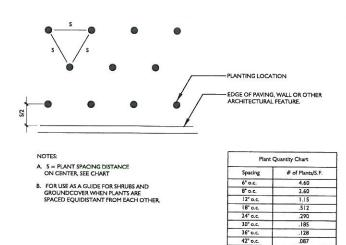
DATE: APRIL 29, 2015 JOB NO.: 1301-010 CIVIL ENGINEERS . SURVEYORS . PLANNERS

(925) 866-0322 www.cbandg.com









18" #4 REBAR DOWELS @ SEALED JOINTS & EXP. JOINTS, 24" O.C. SLEEVE ONE END - SEE LAYOUT LEGEND FOR COLOR & FINISH. --- SEALANT PER SPECS -EXPANSION JOINT W. DOWELS 30° O.C. ALONG EXPANSION JOINT, SEE SPECS. FOR NATURAL CREY CONCRETE, USE 1/2° WIDE FIBEROUS ASPHALTIC MATERIAL. FOR INTEGRAL COLOR CONCRETE USE 1/2° NON-ASPHALTIC JOINT W. POLYSULFIDE BEAD. COLOR TO MATCH ADJACENT PAVING, ALL JOINTS TO OCCUR AT 20° O.C. MAX. AT CURB, WALL, BUILDING AND OTHER MATERIAL INTERFACES, AND AS SHOWN ON DRAWINGS. HOLD FINISH GRADE OF PLANTING AREAS 3"-BELOW FINISH GRADE OF ADJACENT CONCRETE FLATWORK COMPACTED SUBGRADE SEE SOILS REPORT 10 GAUGE 6x6 WWM CENTERED IN CONC. SLAB COMPACTED AGGREGATE BASE — SEE SOILS REPORT TROWEL SCORE JOINTS:  $\frac{1}{2}$ " TROWEL SCORE JOINT  $\frac{1}{2}$  DEPTH OF THE SLAB,  $R=\frac{1}{6}$ " TYP.

CONCRETE CURB

CONCRETE PAVING MPR: DEEP ROOT MODEL# UB24-2 OR APPROVED EQUAL (800) 458--7668 NOTE: INSTALL ROOT BARRIERS AT ALL TREES WITHIN 5' OF ALL CURBS, SIDEWALKS, ROADS OR BUILDINGS.

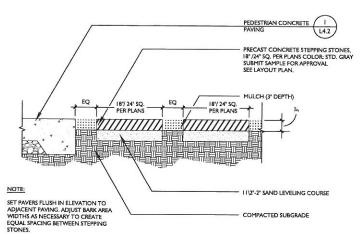
LINEAR ROOT BARRIER

- SET ROOT BALL 2" ABOVE FINISH GRADE - FINISH GRADE ROOT BALL - PLANTING TABLETS, PLACE IN CONTACT WITH ROOT BALL HALFWAY UP PER SPECIFICATIONS BACKFILL WITH SOIL MIX PER SPECIFICATIONS - TAMPED SOIL

SHRUB PLANTING SCALE: N.T.S.

PLANT SPACING

PEDESTRIAN CONCRETE PAVING SCALE: 11/2" = 1'-0"



PRE-CAST CONCRETE STEPPING STONES **6**) SCALE: 1 1/2" = 1'-0"

### PLANT LIST

TREE	504001				O.C.	WATER REQ.		CA NATIVE/
QUANTITY	SYMBOL	BOTANICAL NAME	COMMON NAME	SIZE	SPACING		REF.	MED.
	AM	Arbutus 'Marina'	NCN	15 Gal.	As Shown	OCC-INF	EBMUD	Mediterranea
SHRUB/ PEREN	NIALS							
QUANTITY	SYMBOL	BOTANICAL NAME	COMMON NAME	SIZE	O.C. SPACING	WATER REQ.	REF.	MED.
	• BU	Achillea tomentosa 'King George' Buxus sempervirens 'Green Mountain'	Woolly Yarrow Boxwood	l Gal.	1'-6"	OCC-INF INF-NONE	EBMUD	Mediterranear CA Native
	CS • CU • DG • EG	Cistus x, argentius 'Silver Pink' Cuphea hyssopiloiia 'Caribbean Sunset' Dietes grandiflora Varlegata' Euonymus fortunei 'Golden Prince'	Rockrose False Heather Variegated Fortnight Lify NCN	Gal.   Gal.   Gal.   Gal.	4'-0" 2'-0" 3'-0" 3'-6"	OCC-INF OCC-INF LOW LOW	EBMUD EBMUD WUCOLS WUCOLS	
	· HA	Hebe x andersonii Hebe odora	Hebe Boxleaf Hebe	I Gal. I Gal.	5'-0"	MOD MOD	WUCOLS	7,000
	HR HY HS LT • MC	Hemerocallis Terra Cotta Baby Hemerocallis hybrids "Yellow" Helictotrichon sempervirens Lavatera thuringiaca "Red Rum" Myrtus communis "Compacta"	Evergreen Daylily Evergreen Daylily Blue Oat Grass Tree Mallow Dwarf Myrde	Gal.   Gal.   Gal.   Gal.   Gal.	2'-6" 2'-6" 4'-0"	MOD-OCC LOW LOW	WUCOLS WUCOLS WUCOLS WUCOLS	CA Native
	• PY	Phormium 'Jester' Phormium 'Yellow Wave'	New Zealand Flax New Zealand Flax	Gal.   Gal.	1'-6"	LOW	WUCOLS	Ξ
	SL SV TF	Salvia leucantha 'Santa Barbara' Salvia leucophylla Figueroa' Teucrium fruticans 'Compactum'	Mexican Bush Sage Purple Sage Bush Germander	I Gal. 5 Gal. I Gal.	4'-0" 6'-0" 2'-6"	OCC OCC	EBMUD EBMUD	CA Native
GROUNDCOV	ÆRS							
QUANTITY	SYMBOL	BOTANICAL NAME	COMMON NAME	SIZE	O.C. SPACING	WATER REQ.	REF.	MED.
	• FC	Erigeron karvinskainus Festuca californica	Santa Barbara Dalsy California Fescue	Gal.   Gal.	3'-0"	OCC-INF LOW	WUCOLS	CA Native CA Native
	• GZ RR RY	Gazania Rosa 'Carpet Rose Red' Rosa 'Carpet Rose Yellow'	Gazania Red Carpet Rose Yellow Carpet Rose	I Gal. I Gal. I Gal.	3'-0" 3'-0"	LOW	WUCOLS WUCOLS	
GRASS						and the second s		
QUANTITY	SYMBOL	BOTANICAL NAME	COMMON NAME	SIZE	SPACING	WATER REQ.		MED.
	CH	Chondropetalum tectorum Carex tumulicola	Cape Rush Berkeley Sodge	I Gal. I Gal.	3'-6" 2'-0"	MOD	EBMUD	CA Native

### WATER USE RATING LEGEND

BMUD CATEGORIES OF WATER NEEDS FROM: ANTS & LANDSCAPES FOR SUMMER DRY CLIMATES	WUCOLS III CATEGORIES OF WATER NEEDS FRO
F THE SAN FRANCISCO BAY REGION	CAUFORNIA DEPARTMENT OF WATER RESOURCE
Y THE EAST BAY MUNICIPAL UTILITY DISTRICT, 2004	UNITED STATES BUREAU OF RECLAMATION

		-
	MODERATE WATER	HIGH
55	OCCASIONAL WATER	MOD
	INFREQUENT WATER	LOW
ΙE	NO ADDITIONAL WATER	VERY

ON-SITE	TOTAL PLANTS	SUBTOTAL PLANTS WITH OCC/INF/NONE /LOW/VERY LOW WATER REQUIREMENTS
	×	×



Helictotrichon semperirens Hemerocallis

# **GROUNDCOVERS**

Erigeron karvinskianus Festuca californica





Gazania



Rosa 'Carpet Rose'

# **TREES**



Arbutus 'Marina'

## **SHRUBS**


















Achillea tomentosa Buxus sempervirens













Teucrium fruticans 'Compactum'

**GRASSES** 









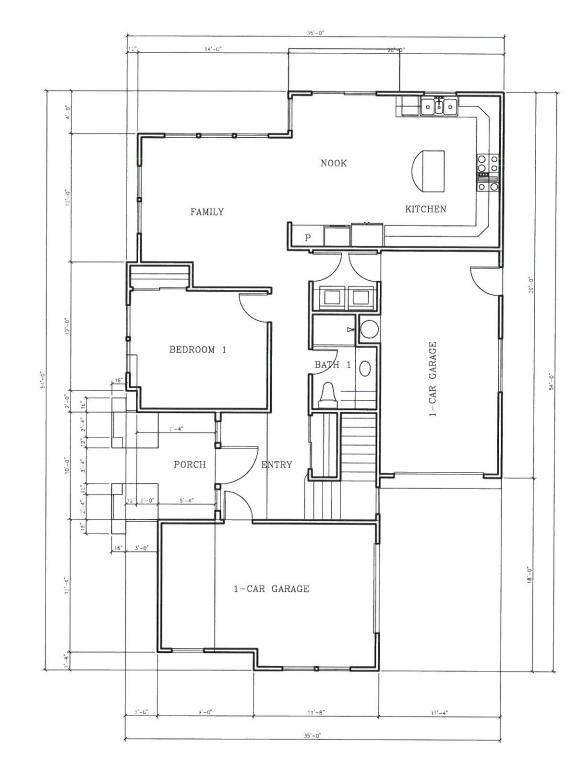
Chondrapetalum tectorum Juncus patens



CANNERY PARCEL 'C'

HAYWARD, CALIFORNIA

3186 MADSEN ST. HAYWARD, CA



BEDROOM 2 BATH 2  $\bigcirc$ BEDROOM 3 00 ВАТН З BEDROOM 4 BEDROOM 5

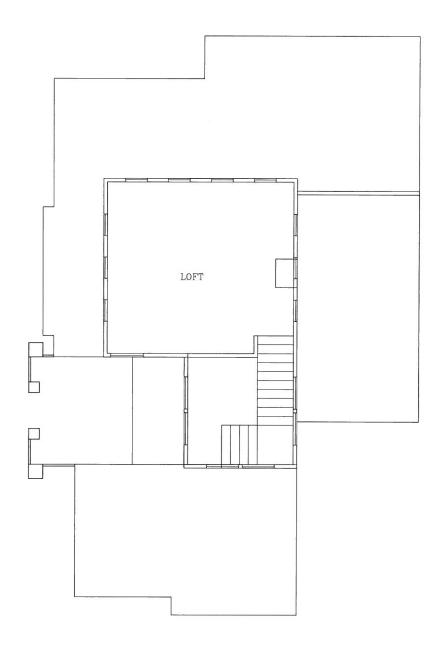
FIRST FLOOR AREA = 952 SQ. FT. SECOND FLOOR AREA = 1,366 SQ. FT. THIRD FLOOR AREA = 351 SQ. FT. TOTAL LIVING AREA = 2,669 SQ. FT. GARAGE AREA = 275+249 = 524 SQ. FT. TOTAL BUILDING AREA = 3,193 SQ. FT.

FIRST & SECOND FLR PLAN SECOND FLOOR PLAN SCALE: 1/4" = 1'-0"

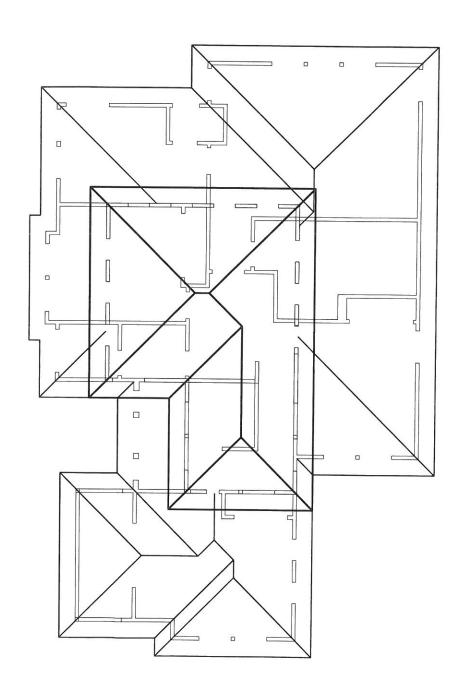
SCALE: 1/4" = 1'-0"

SHEET

3186 MADSEN ST. HAYWARD, CA



THIRD FLOOR (LOFT) PLAN SCALE: 1/4" = 1'-0"



ROOF PLAN

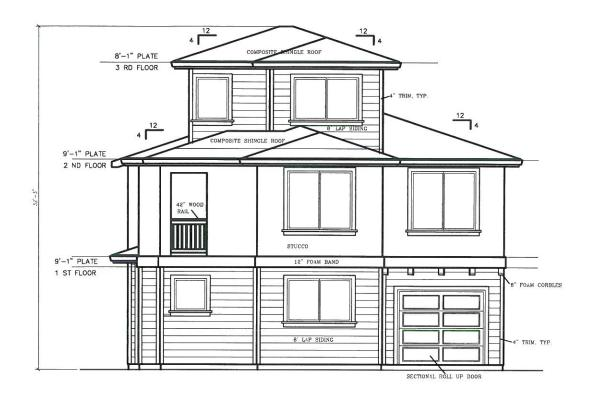
SCALE: 1/4" = 1'-0"

LOFT & ROOF PLAN

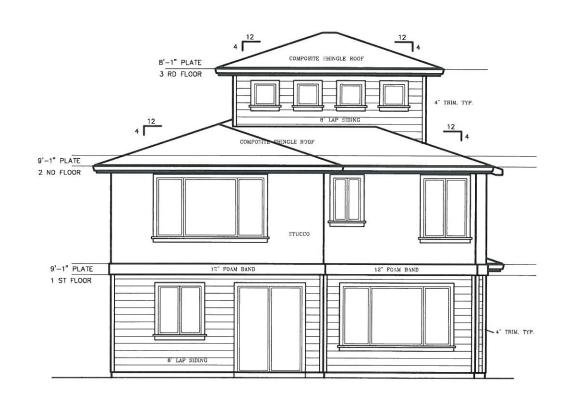
SCALE: 1/4" = 1'-0"

SHEET

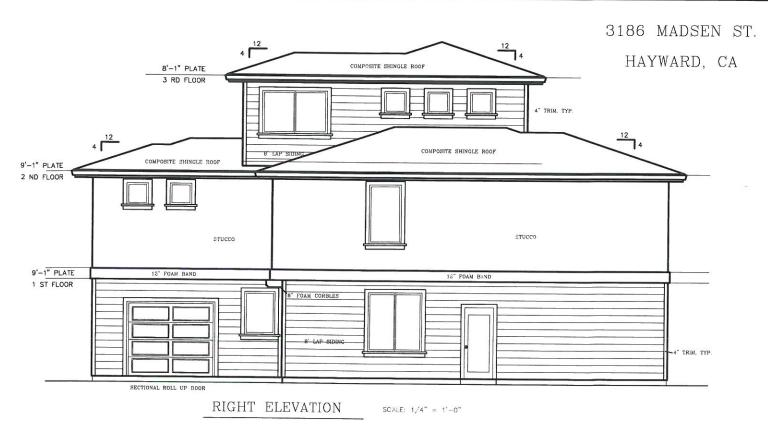
A-2



FRONT ELEVATION SCALE: 1/4" = 1'-0"



REAR ELEVATION SCALE: 1/4" = 1'-0"





SHEET

A-3

SCALE: 1/4" = 1'-0"







STOCCO



LEFT ELEVATION SCALE: 1/4" = 1'-0"

ELEVATION B

SCALE: 1/4" = 1'-0"

SHEET

A-4

8